

# **Contemporary & Organic** New Play Ranges

aspace.com.au





# New look play systems.

a \_space's Contemporary and Organic play ranges are streamlined, design-led, and above all, playful! Their form and aesthetics have drawn inspiration from a modern, architectural, and distinctly Australian perspective in design.

The Contemporary Range offers a sleek, elegant design featuring mesh panels and curved roofs. The Organic Range features high-quality Australian timber elements that provide a natural and gentle thematic story, whilst still feeling architectural.

These ranges feature a new series of play events have been developed to excite, surprise and thrill! From the Scaling Walls and Rope Funnel to the Rope Hammocks and Crossings there is fun to be had by users of all abilities. An innovative array of configurations using the new events create two distinctive ranges that feel modern and elevated in design.









# **Contemporary** Range

A stunning new play range that combines strong architectural forms with streamlined materials and aesthetics.

These modern designs feature striking new aluminium roofs and patterned aluminium mesh barriers. The colour schemes draw inspiration from the vibrant Australian landscape.

### DESCRIPTION

Designed to feature streamlined materials juxtaposed with organic forms, trends emerging in modern architectural design have been a major inspiration for the range. Feature elements are made from chromated & powder coated Aluminium plate for maximum marine grade durability.

### **DESIGN CONSIDERATIONS**

The modern and architectural play events created for this range are the perfect blend of form and function. The user experience is at the core of each design, with flow, inclusivity, and opportunities for surprise and delight hidden in each configuration. Special consideration has been given to create challenging climbing events and sensory items that encourage social connectivity.





Aluminium plate with architectural organic forms are designed to take the heat away from deck surfaces by casting shade.




### PANELS

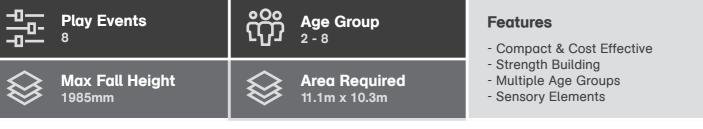
Designed to add a modern feel to our range the material & hole pattern provide an architectural look and feel that will appeal to design focussed customers.




### **FIXINGS**

Quality stainless steel, tamper resistant fasteners are concealed to maintain clean lines.





**Contemporary** PS2020\_002



 $\otimes$ 

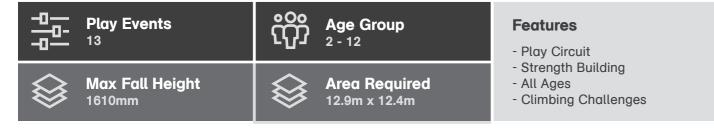




### **Features**

- Double Slide
- Strength Building
- Junior & Senior Zones
- Balance & Coordination





### **Contemporary** PS2020\_004



밑	<b>Play Events</b> 16	ໍ່ຕື້ກໍ	Age Grou 2 - 12
	Max Fall Height 2000mm		<b>Area Req</b> ı 13.9m x 11.8

uired 8m

### **Features**

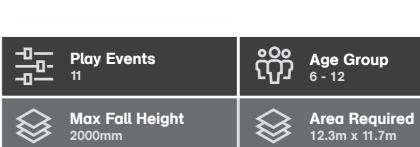
- Social Play

- Climbing Ropes
  Communication Development
  All Ages





### 牌 Age Group Play Events Features - Junior Module - Sensory Development Area Required 9.0m x 8.4m Max Fall Height 1200mm - Balance & Coordination $\bigotimes$ $\bigotimes$ - Compact Area



**Contemporary** PS2020\_006

aspace.com.au





### **Features**

- Senior Module

- Strength Building
- Climbing Challenges
- Balance & Coordination





### Contemporary PS2020\_011



•**Oo** Age Group 4 - 12  $\bigotimes$ 

Area Required 13.8m x 12.3m



Play Events



 $\bigotimes$ 

Area Required 12m x 10.3m

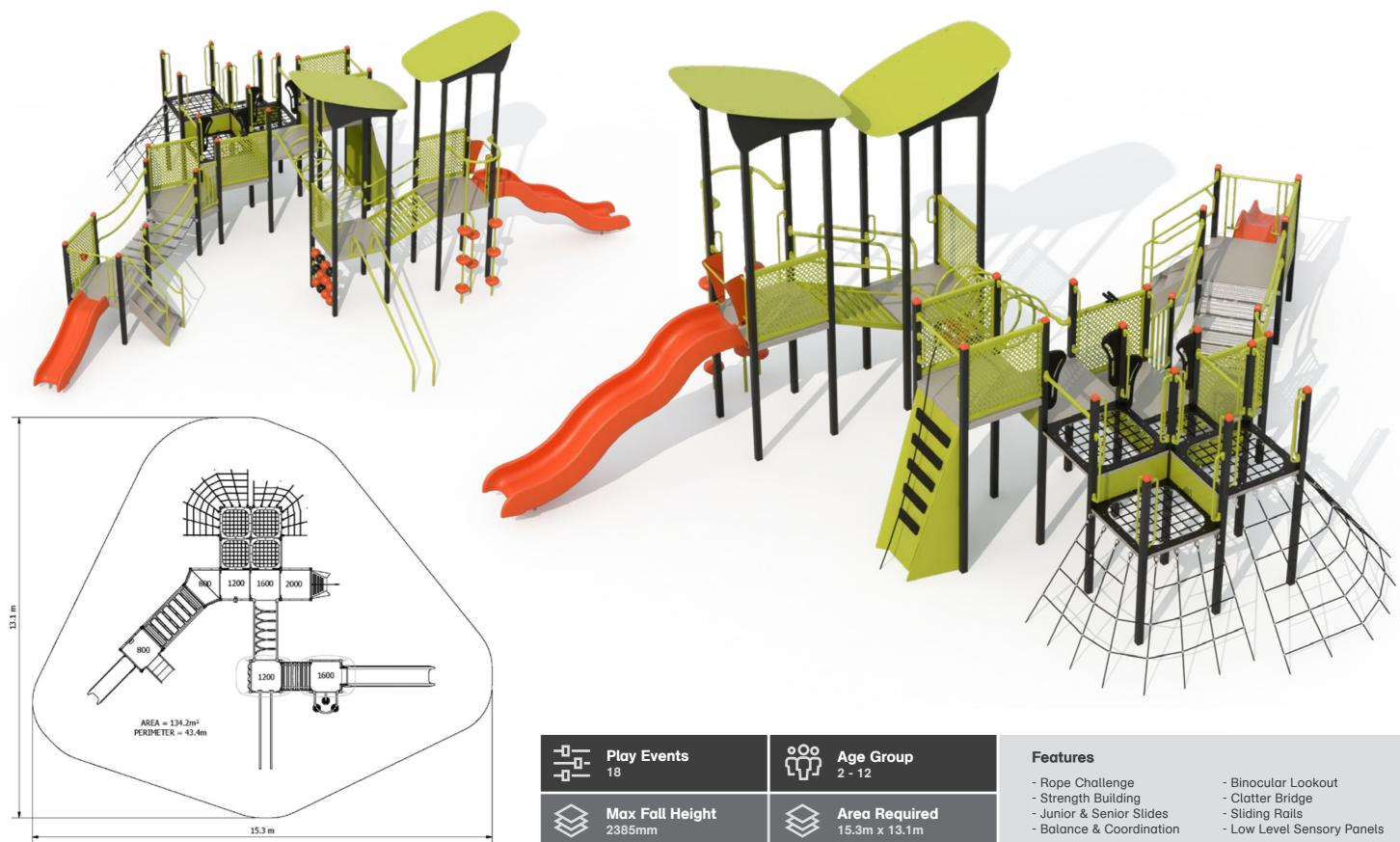
### **Features**

- Rope Challenge Strength Building Flying Fox

- Funnel Net Climb



### **Contemporary** PS2020\_08





### **Contemporary Fortress** PS2020\_010





# Organic Range







# **Organic** Range

A modern, exciting twist on nature play! The 'Organic Range' features a striking mix of premium timbers and aluminium.

Designed to deliver a stunning balance between nature, architecture and play, this range delivers memorable experiences that are tactile and sensory.

### DESCRIPTION

This range brings together the warmth of timber with the durability of aluminium and steel in a format that is unique and attractive. Queensland Spotted Gum is the prominent feature of this range, chosen for its durability, attractive markings and vibrant colour palette.

### **DESIGN CONSIDERATIONS**

When designing with timber in an outdoor environment, Queensland Spotted Gum is in a class of its own. One of Australia's premium native hardwoods with a striking appearance and a high degree of natural durability and strength, making it an ideal timber for landscaping, architecture, and playscapes.



# ROOFS

The roof is designed to sit above a standard 1x1m platform or placed offset next to another roof section, adding to the architectural style of the playground.




### PANELS

The timber beams are locked in using friction and clash methodologies to remove any weak points for maximum safety. Hidden drainage holes increase durability.



### TIMBER

Premium native 'Spotted Gum' is a hardwood that we kiln dry, dress & oil. With a high degree of natural durability & strength it can last in ground 15-25 years & above ground 40+ years.



Max Fall Height 1985mm



- Compact & Cost Effective
- Strength Building
  Multiple Age Groups
  Sensory Elements

### aspace.com.au

 $\bigotimes$ 

Max Fall Height 2132mm  $\bigotimes$ 







### **Features**

- Double Slide
- Strength Building
- Junior & Senior Zones
- Balance & Coordination



### Organic PS2020\_005







### **Features**

- Junior Module
- Sensory Development
  Balance & Coordination
  Compact Area



### Organic PS2020\_006









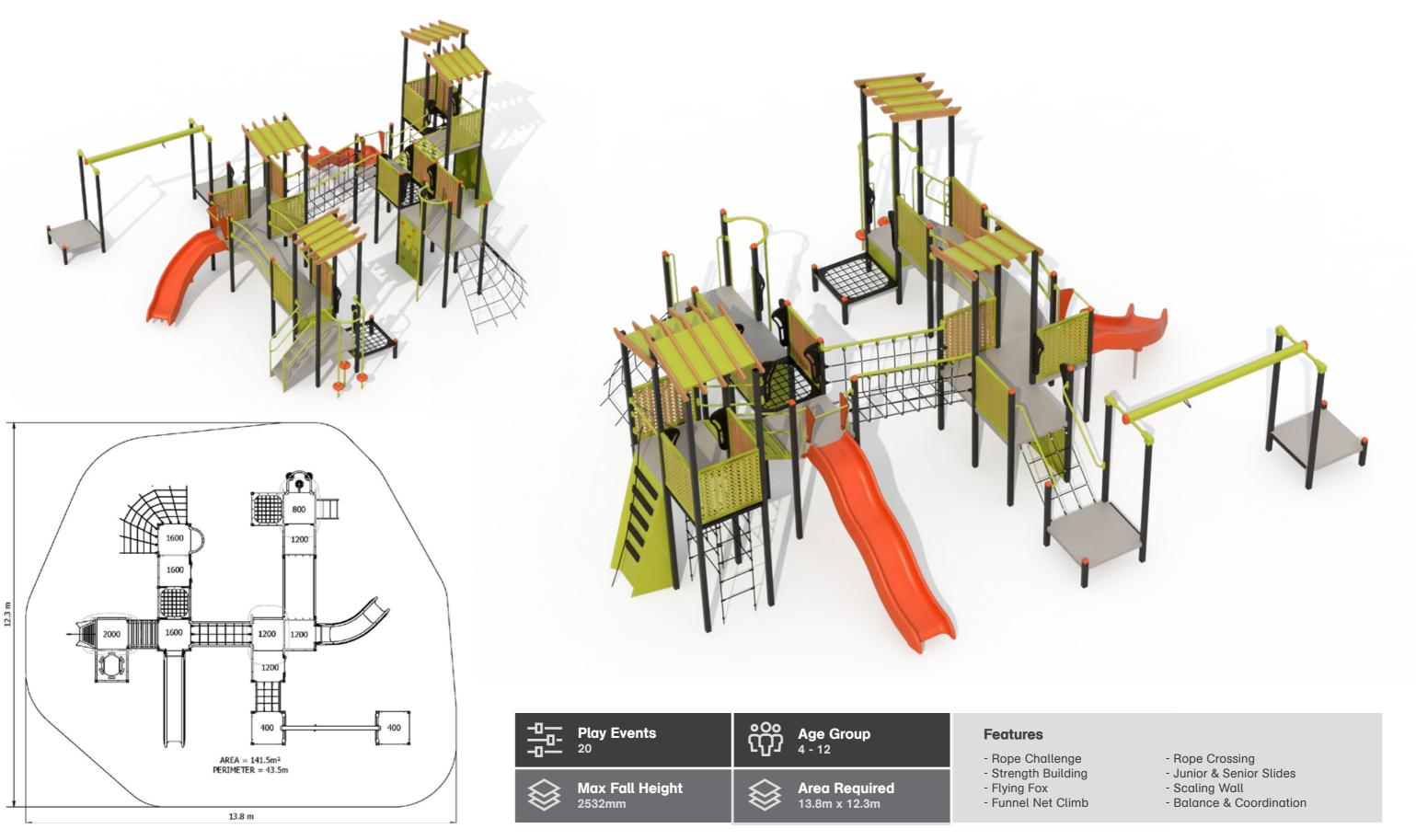


### **Features**

- Rope Challenge
- Strength Building
- Junior & Senior Slides
- Balance & Coordination

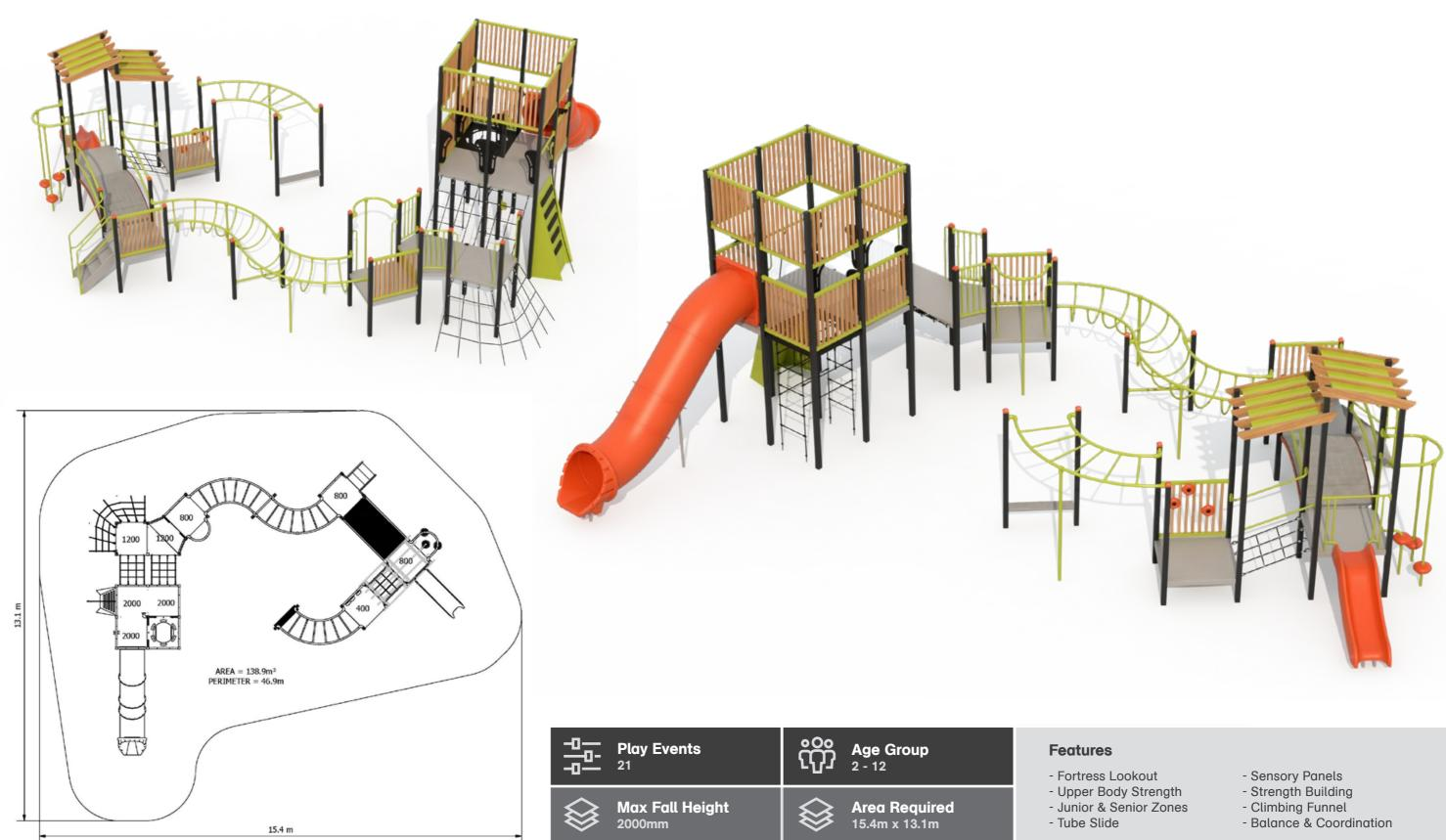


### Organic PS2020\_011





### **Organic Fortress** PS2020\_009





# **Colour** Schemes



# Gumleaf Gully.

















1800 632 222 aspace.com.au info@aspace.com.au